#### **State of Assessment 2023**

Thursday, September 21, 2023



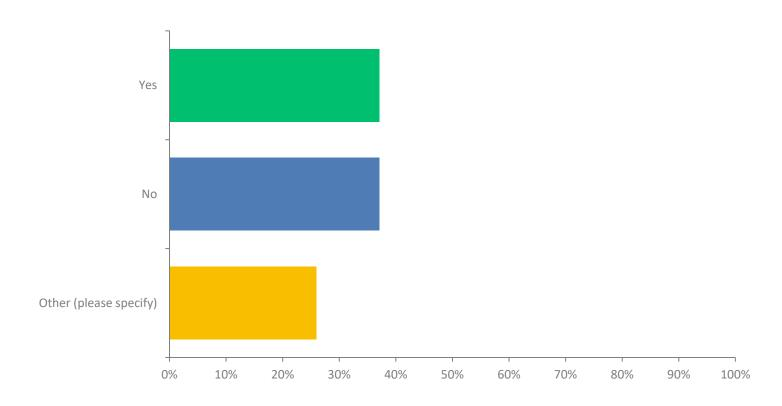
#### 27

Total Responses

Date Created: Thursday, August 03, 2023

Complete Responses: 27

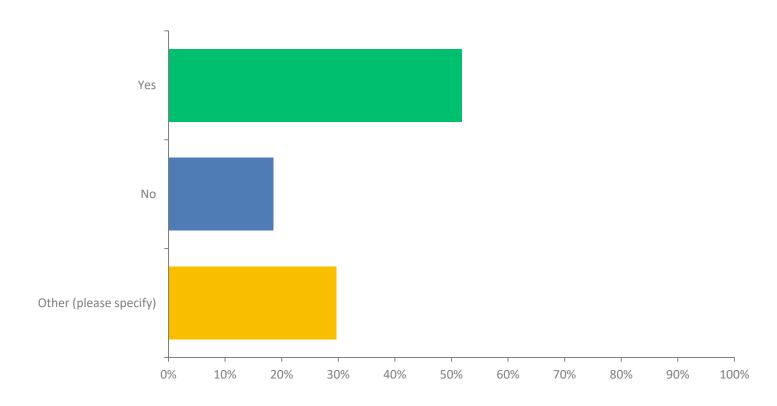
Q2: Do you host at least one assessment day at your institution? If less than a full day or delivered in a different modality, please explain in the Other box below.



## Q2: Do you host at least one assessment day at your institution? If less than a full day or delivered in a different modality, please explain in the Other box below.

ANSWER CHOICES	RESPONSES	
Yes	37.04%	10
No	37.04%	10
Other (please specify)	25.93%	7
TOTAL		27

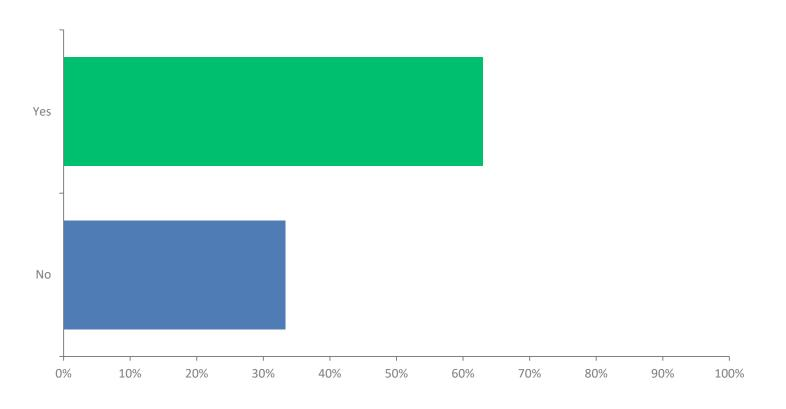
### Q3: Do you have an assessment committee to advise and guide institutional efforts?



### Q3: Do you have an assessment committee to advise and guide institutional efforts?

ANSWER CHOICES	RESPONSES	
Yes	51.85%	14
No	18.52%	5
Other (please specify)	29.63%	8
TOTAL		27

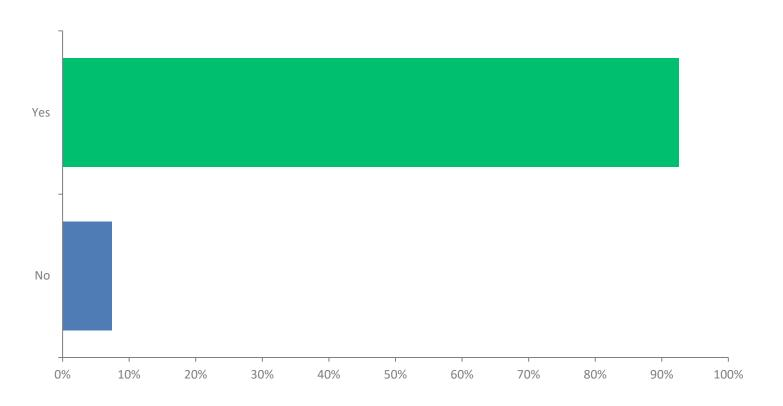
Q4: Do you have Institutional Learning Outcomes (ISLOs)? if not, please explain in the Other box below why not or when you expect to develop them.



### Q4: Do you have Institutional learning Outcomes (ISLOs)? if not, please explain in the Other box below why not or when you expect to develop them.

ANSWER CHOICES	RESPONSES	
Yes	62.96%	17
No	33.33%	9
TOTAL		26

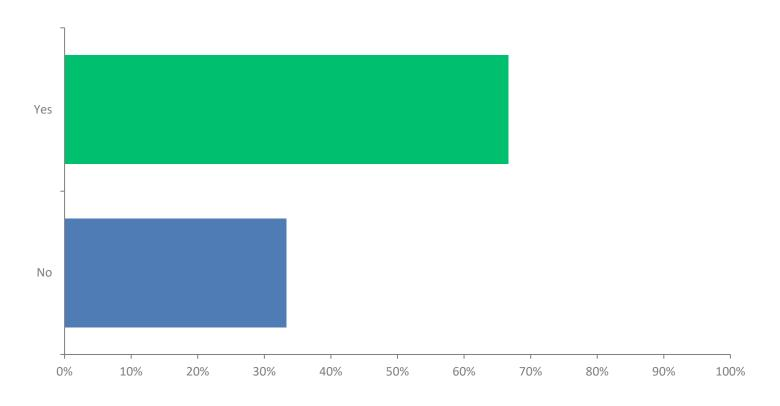
### Q5: Do you have Program Learning Outcomes (PLOs)? If not, please explain in the Other box below why not and when you might expect to develop them.



### Q5: Do you have Program Learning Outcomes (PLOs)? If not, please explain in the Other box below why not and when you might expect to develop them.

ANSWER CHOICES	RESPONSES	
Yes	92.59%	25
No	7.41%	2
TOTAL		27

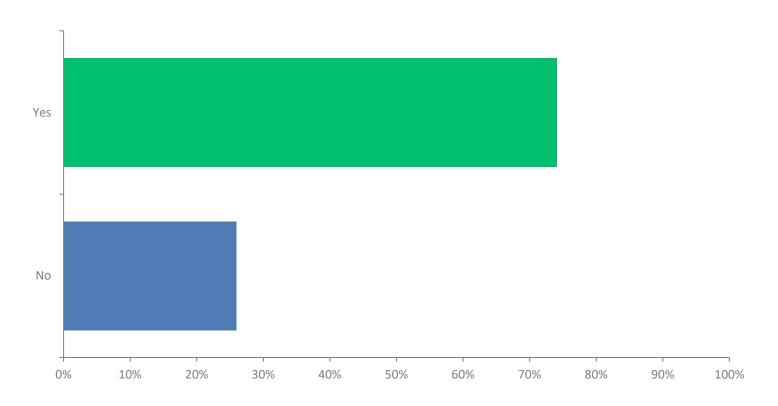
Q6: Do you have a director of assessment or an individual whose full-time responsibility is to lead institutional assessment? If not, please explain in the Other box below how are assessment initiatives led at your institution.



# responsibility is to lead institutional assessment? If not, please explain in the Other box below how are assessment initiatives led at your institution.

ANSWER CHOICES	RESPONSES	
Yes	66.67%	18
No	33.33%	9
TOTAL		27

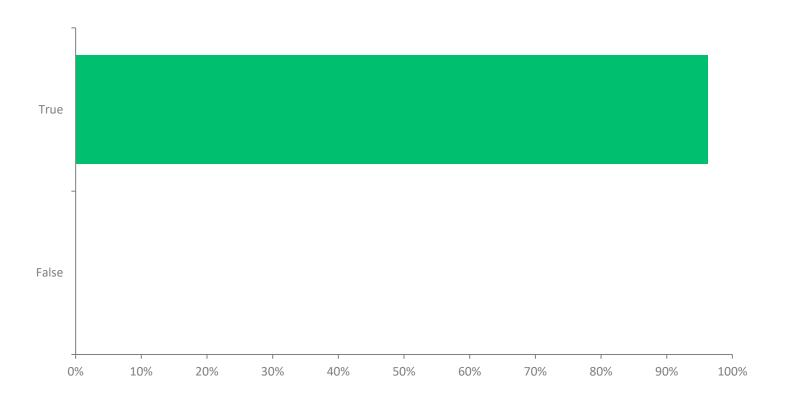
### Q7: Do you have at least one faculty member who receives release time or some form of compensation to focus on supporting assessment at your institution?



#### Q7: Do you have at least one faculty member who receives release time or some form of compensation to focus on supporting assessment at your institution?

ANSWER CHOICES	RESPONSES	
Yes	74.07%	20
No	25.93%	7
TOTAL		27

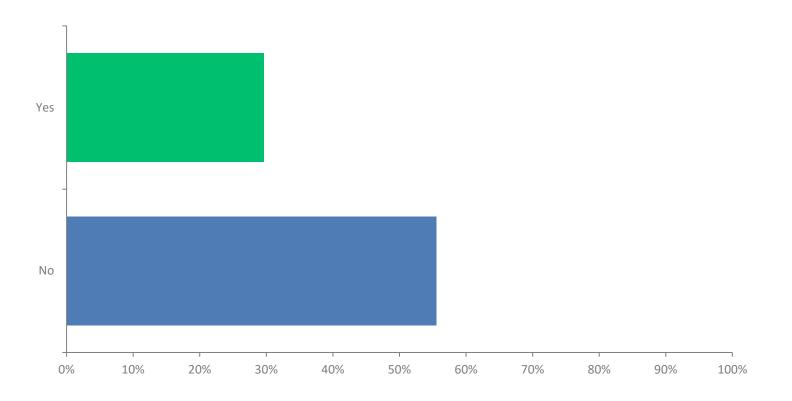
Q8: Assuming you are conducting assessment of learning on your campus (true), do you use standardized, qualitative, or mixed methods for collection? Please detail what methods you are using in the Other box below. If you are not doing assessment (false), why not? Also, use the Other box below to explain why not.



detail what methods you are using in the Other box below. If you are not doing assessment (false), why not? Also, use the Other box below to explain why not.

False	0%	0
True  False	96.30%	26
_	00.000/	
ANSWER CHOICES	RESPONSES	

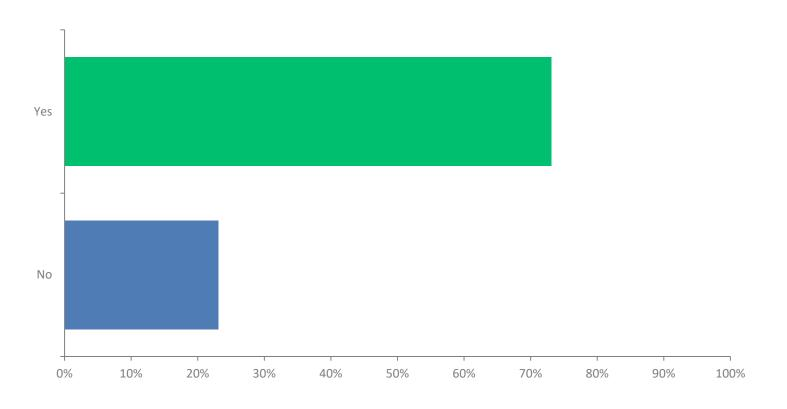
Q9: If you are doing assessment, is it focused on general education only (yes)? If you are doing more than general education, please so indicate what areas in the Other box below. If you are not doing assessment (no), please skip this question.



you are doing more than general education, please so indicate what areas in the Other box below. If you are not doing assessment (no), please skip this question.

ANSWER CHOICES	RESPONSES	
Yes	29.63%	8
No	55.56%	15
TOTAL		23

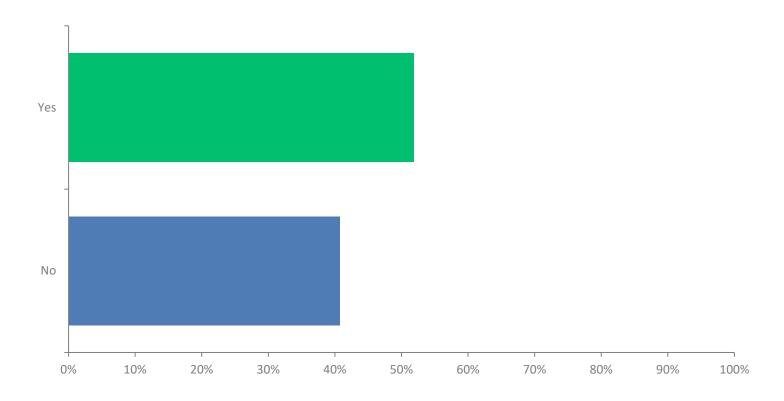
Q10: Are there specific programmatic initiatives, actions or policies the Mass. DHE should undertake that would enable you to better advance and deepen the use of assessment on your campus? If yes, please detail in the Other box below.



should undertake that would enable you to better advance and deepen the use of assessment on your campus? If yes, please detail in the Other box below.

ANSWER CHOICES	RESPONSES	
Yes	73.08%	19
No	23.08%	6
TOTAL		25

Q11: Do you have an assessment budget at your institution? If so, how much are you spending per student FTE for assessment at your institution? Please provide the answer and also the detail how you determined this, i.e., provide the budgeted amount divided by your student FTE number in the Other box below.



the answer and also the detail how you determined this, i.e., provide the budgeted amount divided by your student FTE number in the Other box below.

ANSWER CHOICES	RESPONSES	
Yes	51.85%	14
No	40.74%	11
TOTAL		25